

# Peptide Mass Standards Kit for Calibration of AB SCIEX MALDI-TOF™ Instruments

## **Protocol**

## 1 Product Description

The Peptide Mass Standards Kit for Calibration of AB SCIEX MALDITOF™ Instruments includes reagents needed to test instrument function, optimize instrument parameters, and calibrate the mass scale using known peptide standards. The Peptide Mass Standards Kit for Calibration of AB SCIEX MALDI-TOF™ Instruments is designed for use with the Voyager™ Biospectrometry™ Workstation or MALDI-TOF (matrix-assisted laser desorption ionization time-of-flight) mass spectrometry system.

Standards in the kit require minimal preparation and cover a wide mass range. The standards for this kit were chosen on the basis of high purity and consistent results when analyzed using MALDI-TOF mass spectrometry.

#### **Applications**

Using the mixtures of known peptides and proteins in the Peptide Mass Standards Kit for Calibration of AB SCIEX MALDI-TOF™ Instruments, you can monitor results in a mass range from 900 to 17,000 daltons (Da) for mass assignment, resolution, and sensitivity.

This kit provides the necessary experimental information to determine instrument parameters used in optimizing calibration, resolution, sensitivity, post-source decay (PSD) analysis, and collision-induced dissociation (CID) analysis.

The kit contains calibration and test mixtures you can use for the following:

- Generate or verify mass calibration—Calibration Mixtures 1, 2, and 3 include component masses in a mass range from 900 Da to 17,000 Da. Use these mixes as the known masses to generate your calibration, or analyze them as unknowns to determine if your system is calibrated to the mass accuracy required by your application.
- Optimize and test sensitivity—Calibration Mixture 1 also contains a low-concentration component (50 fmol/µl of Neurotensin) in the 1,000 to 2,000 Da mass range.
- Test the setup, resolution, and function of the Timed Ion Selector (TIS)—The TIS Test Mixture contains 3 peptides with mass differences of 25 Da or less. Set the Precursor Ion Mass to one of the three masses and make sure that the other two masses are screened out by the Timed Ion Selector on a Voyager system with a reflector detector.
- Evaluate and calibrate in PSD or CID modes—The PSD and CID Test Standards contain single components you can use to evaluate for expected fragment ions, and to calibrate Voyager systems with reflector detectors in PSD and CID modes.

## 2 Materials

The Peptide Mass Standards Kit for Calibration of AB SCIEX MALDITOF™ Instruments includes:

#### **Matrices and diluents**

- Matrix A:CHCA—?-cyano-4-hydroxycinnamic acid, 2 vials (5–8 mg/vial)
- Matrix B:Sinapinic Acid—3,5-Dimethoxy-4-hydroxycinnamic acid, 2 vials (7–10 mg/vial)
- Matrix A Diluent—50% acetonitrile in 0.3% TFA, 2 vials (1 ml/ vial)
- Matrix B Diluent—30% acetonitrile in 0.3% TFA, 2 vials (1 ml/ vial)
- Standard Diluent—30% acetonitrile in 0.01% TFA, 1 vial (1 ml/ vial)
- Empty vials with caps—Ten 0.5-ml vials

Section		Page
1	Product Description	
2	Materials Preparing Matrix and Standards	
4	Loading Matrix:Standard on Sample Plates	
5	Analyzing Standards	
6	Peptide Standard Spectra and Masses	
7	Storing the Kit	
8 9	Ordering Information Technical Support	

#### **Standards**

Standards are provided in lyophilized form and must be reconstituted with 100  $\mu$ l of Standard Diluent.

Standard	Component	Weight (µg) per vial	Final Concentration (when mixed with matrix)
Calibration	des-Arg¹-Bradykinin	2.3	1.0 pmol/µl
Mixture 1	Angiotensin I	4.2	1.3 pmol/µl
	Glu <sup>1</sup> -Fibrinopeptide B	5.1	1.3 pmol/µl
	Neurotensin	0.2	50 fmol/µl
Calibration	Angiotensin I	6.5	2.0 pmol/µl
Mixture 2	ACTH (1–17 clip)	10.5	2.0 pmol/µl
	ACTH (18–39 clip)	9.3	1.5 pmol/µl
	ACTH (7–38 clip)	27.5	3.0 pmol/µl
	Insulin, bovine	50.2	3.5 pmol/µl
Calibration	Insulin, bovine	7.1	0.5 pmol/µl
Mixture 3	Thioredoxin, E. coli	80.0	2.75 pmol/µl
	Apomyoglobin, horse	170.0	4.0 pmol/µl
TIS Test	Substance P-amide	6.9	2.0 pmol/µl
Mixture	Pro <sup>9</sup> -Substance P- amide	6.9	2.0 pmol/µl
	Tyr <sup>8</sup> -Substance P- amide	6.9	2.0 pmol/µl
PSD Test Standard	Angiotensin I	6.5	2.0 pmol/µl
CID Test Standard	Substance P-amide	6.9	2.0 pmol/µl

## 3 Preparing Matrix and Standards

See Section 7, Storing the Kit, for storage and stability conditions of prepared reagents.

After you use up the matrices provided in the kit, you can use commercially available CHCA and sinapinic acid matrices to analyze standards.

WARNING. CHEMICAL HAZARD. Diluents (with acetonitrile) are flammable liquids and vapors. They may cause eye, skin, and respiratory tract irritation, central nervous system depression, and heart, liver, and kidney damage. Please read the MSDS and follow the handling instructions. Wear appropriate protective eyewear, clothing, and gloves.

**CAUTION. CHEMICAL HAZARD. Alpha-cyano-4-hydroxycinnamic** acid (CHCA) may cause eye, skin, and respiratory tract irritation. Please read the MSDS and follow the handling instructions. Wear appropriate protective eyewear, clothing, and gloves.

CAUTION. CHEMICAL HAZARD. Sinapinic acid may cause eye, skin, and respiratory tract irritation. Please read the MSDS and follow the handling instructions. Wear appropriate protective eyewear,

clothing, and gloves.

CAUTION. CHEMICAL HAZARD. Calibration Mix 1 may cause eye, skin, and respiratory tract irritation. Please read the MSDS and follow the handling instructions. Wear appropriate protective eyewear, clothing, and gloves.

WARNING CHEMICAL HAZARD. Calibration Mix 2 may cause an allergic skin and respiratory tract reaction. Exposure may cause eye, skin, and respiratory tract irritation. Please read the MSDS and follow the handling instructions. Wear appropriate protective eyewear, clothing, and gloves.

**CAUTION. CHEMICAL HAZARD. Calibration Mix 3** may cause eye, skin, and respiratory tract irritation. Please read the MSDS and follow the handling instructions. Wear appropriate protective eyewear, clothing, and gloves.

**CAUTION. CHEMICAL HAZARD. TIS Test Mixture** may cause eye, skin, and respiratory tract irritation. Please read the MSDS and follow the handling instructions. Wear appropriate protective eyewear, clothing, and gloves.

Important. PSD Test Standard. Please read the MSDS and follow the handling instructions. Wear appropriate protective eyewear, clothing, and gloves.

Important. CID Test Standard. Please read the MSDS and follow the handling instructions. Wear appropriate protective eyewear, clothing, and gloves.

#### **CHCA** matrix

Use CHCA matrix for all standards except Calibration Mixture 3.

To prepare CHCA matrix:

- Add the entire contents of the Matrix A Diluent vial to the Matrix A:CHCA vial.
- 2. Vortex for 1 minute.
- Centrifuge for 20 seconds to remove any undissolved matrix from the solution. Alternatively, allow the solution to sit for 5 minutes until undissolved matrix settles.

Use the supernatant for sample preparation.

#### Sinapinic acid matrix

Use sinapinic acid matrix for Calibration Mixture 3.

To prepare sinapinic acid matrix:

- Add the entire contents of the Matrix B Diluent vial to the Matrix B:Sinapinic Acid vial.
- 2. Vortex for 1 minute.
- Centrifuge for 20 seconds to remove any undissolved matrix from the solution. Alternatively, allow the solution to sit for 5 minutes until undissolved matrix settles.

Use the supernatant for sample preparation.

#### **Standards**

The final concentration for each standard after mixing with matrix is

listed in Section 2, Materials.

To prepare the standards:

- 1. Add 100 µl of Standard Diluent to each of the six standard vials.
- 2. Vortex standard vials.
- Add 24 µl of the appropriate reconstituted matrix to an empty0.5-ml microcentrifuge tube:
  - CHCA matrix—Calibration mixture 1 and 2, PSD Test Standard, CID Test Standard, TIS Test Mixture
  - Sinapinic Acid matrix—Calibration mixture 3
- Add 1 µl of the desired standard stock solution to the 0.5 ml microcentrifuge tube. Place the pipet tip into the matrix, then dispense the standard to ensure mixing.
- 5. Vortex briefly at low speed.

# 4 Loading Matrix:Standard on Sample

Each matrix:standard preparation yields 25  $\mu$ l, enough to load approximately 25 sample positions.

To load a plate:

- 1. Load 0.5 to 1.0  $\mu$ l of premixed matrix:standard solution on the sample plate.
- Allow the mixture to air dry until all solvent is evaporated, usually less than 5 minutes.

Analyze within one day for best results.

## 5 Analyzing Standards

### Standard methods on your system

Your Voyager workstation includes standard methods created during factory testing of your instrument. Standard methods contain typical parameters for a given mass or mass range. Standard methods are useful as a starting point when creating methods to analyze the standards in the Peptide Mass Standards Kit.

#### **Analyzing standards**

Analyze the standards according to the needs of your application. Refer to Section 6, Peptide Standard Spectra and Masses, for representative spectra and mass assignments for standards and matrices in the kit.

# 6 Peptide Standard Spectra and Masses

The following figures show representative spectra for test mixtures. Masses are included in the spectra for peak identification only. Use the precise masses listed in Table 1 on page 6 for calibration.

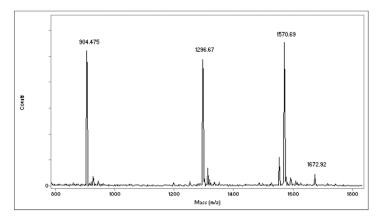


Figure 1 Calibration Mixture 1, Linear Mode

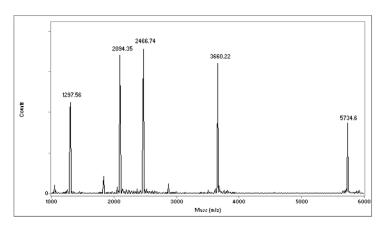


Figure 2 Calibration Mixture 2, Linear Mode

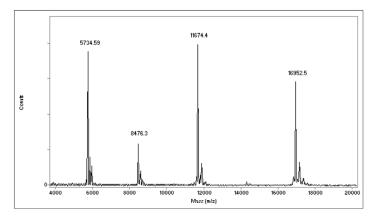


Figure 3 Calibration Mixture 3, Linear Mode

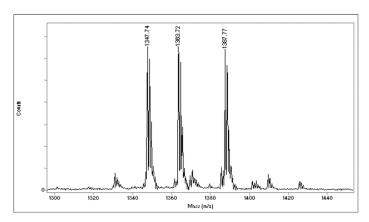


Figure 4 TIS Test Mixture, Reflector Mode

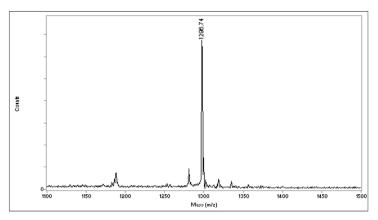


Figure 5 PSD Test Standard, PSD Mode

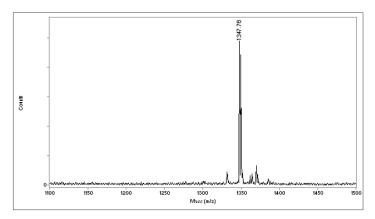


Figure 6 CID Test Standard, PSD Mode

Table 1 Mass Assignments for Standards and Matrices

Name	Charge (n)	(M+nH)n <sup>+</sup> Average	(M+nH)n <sup>+</sup> Monoisotopic
Matrix	1		I
CHCA matrix	+1	190.18	190.0504
CHCA matrix (dimer)	+1	379.35	379.0930
Calibration Mixture 1			
des-Arg <sup>1</sup> -Bradykinin	+1	905.05	904.4681
Angiotensin I	+1	1,297.51	1,296.6853
Glu <sup>1</sup> -Fibrinopeptide B	+1	1,297.51	1,570.6774
Neurotensin	+1	1,673.96	1,672.9175
CalibrationMixture 2		,	1
Angiotensin I	+1	1,297.51	1,296.6853
ACTH (1–17 clip)	+1	2,094.46	2,093.0867
ACTH (18-39 clip)	+1	2,466.72	2,465.1989
ACTH (7-38 clip)	+1	3,660.19	3,657.9294
Insulin (bovine)	+1	5,734.59	5,730.6087
	+2	2,867.80	2,865.8083
CalibrationMixture 3			-
Insulin (bovine)	+1	5,734.59	
	+2	2,867.80	
Thioredoxin (E. coli)	+1	11,674.48	
	+2	5,837.74	
Apomyoglobin (horse)	+1	16,952.56	
	+2	8,476.78	
PSD Test Standard			
Angiotensin I	+1	1,297.51	1,296.6853
PSD Test Standard			
Substance P-amide	+1	1,348.66	1,347.7360
TIS Test Mixture			
Substance P-amide	+1	1,348.66	1,347.7360
Tyr <sup>8</sup> -Substance P-amide	+1	1,364.66	1,387.7673
Pro <sup>9</sup> -Substance P-amide	+1	1,388.73	1,387.7673

## 7 Storing The Kit

Store the Peptide Mass Standards Kit for Calibration of AB SCIEX MALDI-TOF™ Instruments and components of the kit under the following conditions. Avoid prolonged exposure to light.

Kit Component	Storage Temperature	Stability
Unopened kit	–20°C	1 year from date of shipment
Reconstituted standards	–20°C	6 months
Reconstituted matrix	4°C	1 week

# 8 Ordering Information

To place an order from the U.S. or Canada, dial  ${\bf 1.877.740.2129},$  then follow the voice instructions

Item	Quantity	Part Number
Peptide Mass Standards Kit for Calibration of AB SCIEX MALDI- TOF™ Instruments	1 kit	P2-3143-00
BSA Calibration Standard Kit	1 kit	2 2158 00
lgG Calibration Standard Kit	1 kit	GEN602151
Peptide Mass Standards Install Kit, includes:	1 kit	4316866
<ul> <li>Peptide Mass Standards Kit for Calibration of AB SCIEX MALDI-TOF™ Instruments.</li> </ul>		
BSA Calibration Standard Kit		
IgG Calibration Standard Kit		

## 9 Technical Support

We are committed to meeting the needs of your research through enabling technologies like the Peptide Mass Standards Kit for Calibration of AB SCIEX MALDI-TOF  $^{\rm TM}$  Instruments. Our dedicated support staff is available to answer questions about using this product to the fullest extent possible.

### **Contacting Technical Support in North America**

To contact technical support:

By telephone: Dial +1 877.740.2129

• By fax: Dial +1 650.627.2803

© 2012 AB SCIEX. The trademarks mentioned herein are the property of AB Sciex Pte. Ltd. or their respective owners. AB SCIEX™ is being used under license. All rights reserved.

#### For Research Use Only. Not for use in diagnostic procedures.

Information in this document is subject to change without notice. SCIEX assumes no responsibility for any errors that may appear in this document. This document is believed to be complete and accurate at the time of publication. In no event shall SCIEX be liable for incidental, special, multiple, or consequential damages in connection with or arising from the use of this document.

#### **SCIEX**

500 Old Connecticut Path Framingham, MA 01701 USA

Phone: +1 877.740.2129 Fax: +1 650.627.2803

Technical Resources and Support For the latest technical resources and support information for all locations, please refer to our Web site at:

www.sciex.com

www.sciex.com
---------------

Printed in the USA, 12/2012 Part Number 4317090 Rev. D